ETSC Progress in the traffic enforcement procedure

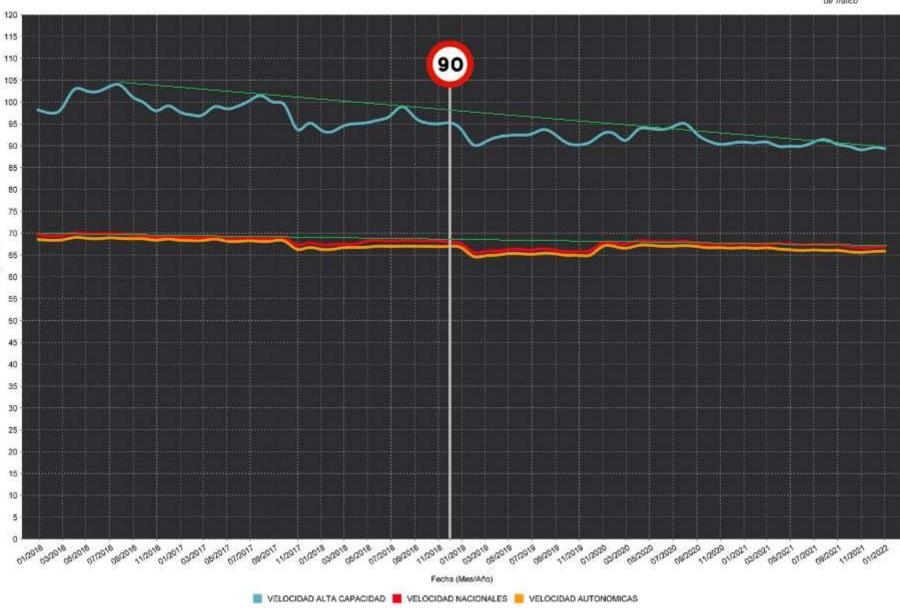
> 2022 SPAIN



#### Jorge Ordás

Deputy Director General for Mobility Management and Technology. Traffic General Directorate (DGT)







#### Speed checkpoints

TYPE OF RADAR	AMOUNT
FIXED RADARS	681
SECTION RADARS	92
MOBILE RADARS	536
HELICOPTERS	13
Total	1.322

New criteria:

- 60 % on secondary roads
- 60% section radars

### 216 CAMERAS




#### Speed and .....











#### OTHER CONTROLS. Restrictions, MOT, Trailers.



#### Trailer

Plate:				
Make:			_	
Model:				1
Туре:				
0.303 min Van ☑ Trailer	Bus	Truck	Others	





#### TYPES OF AUTOMATED FINES



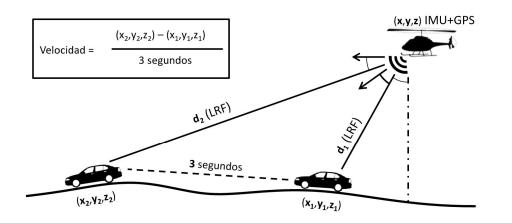
#### Coming this year ....



ide carcada en 1.168 secundos.



#### **SPEED CONTROL (Helicopter)**



IMU: Inertial Measurement Unit LRF: Laser Rangefinder











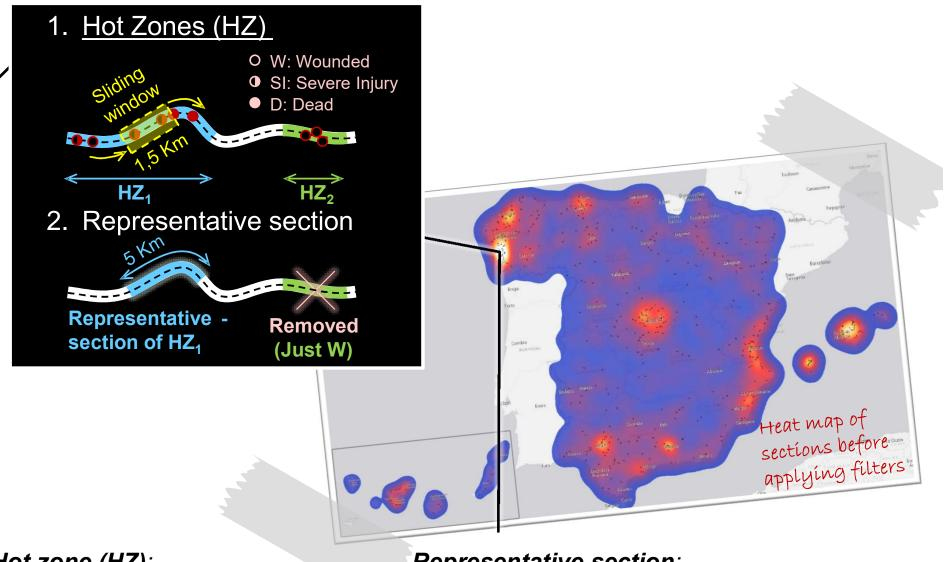
Continuous optical zoom x30 Digital zoom x6.

ZOOM x180



#### Splitting



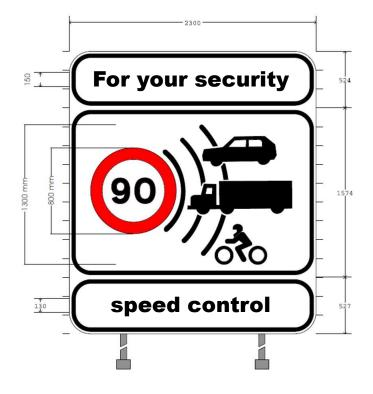


*Hot zone (HZ):* A number of collisions with some spatial continuity. **Representative section**: Section of about 5 Km with more D and SI in a HZ.



#### **SPEED: Credibility**

- Reasonable speed limits.
- Sensation of control, not for revenue purpose:
  - 2/3 actually equipped cabins
- We inform in advance:
  - Warning signals (0,5 to 2 km before, with speed limit reminder)
  - Locations are published on official website
  - DATEX

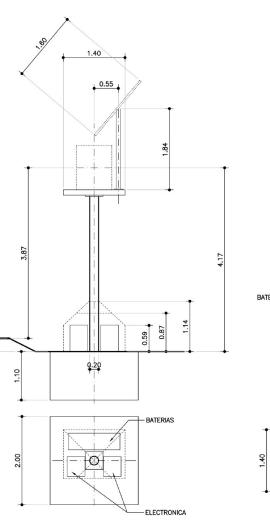


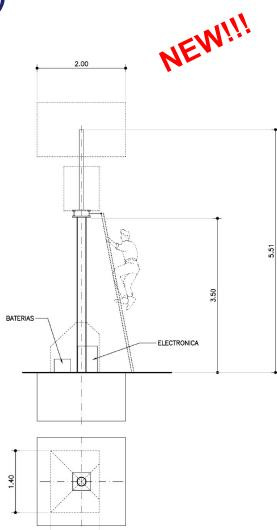


#### **UNIVERSAL CABIN** (for secondary roads)









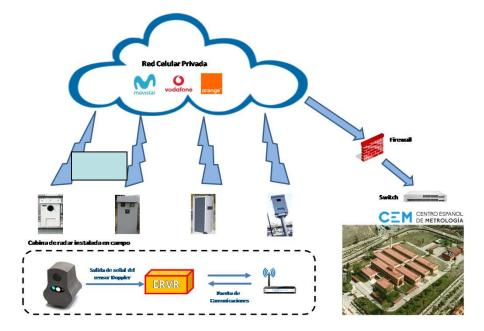
1.10

### **Universal cabin + 2/3 + Rotation**

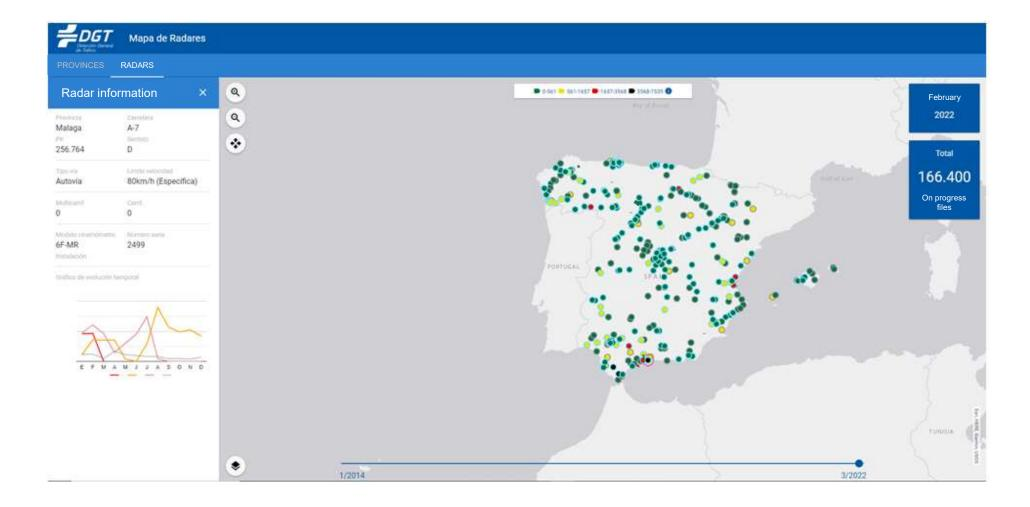


#### **ONLINE Metrologic verification**

- No traffic interruption nor risks.
- Time efficient.
- Saving in staff.

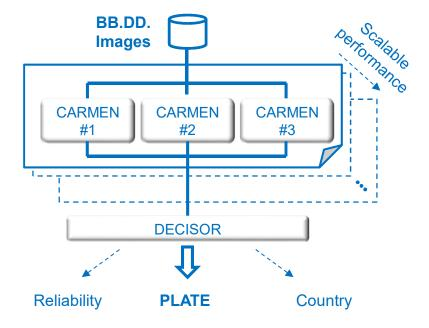








#### **Efficient plate recognition**



LPR has substantially improved in performance and reliability					
		% Volume	% OK		
LPR	Reliable	80%	99,6%		
	Non-reliable	7%	88,3%		
	Not found	13%	53,4%		
	Human agent		91,0%		

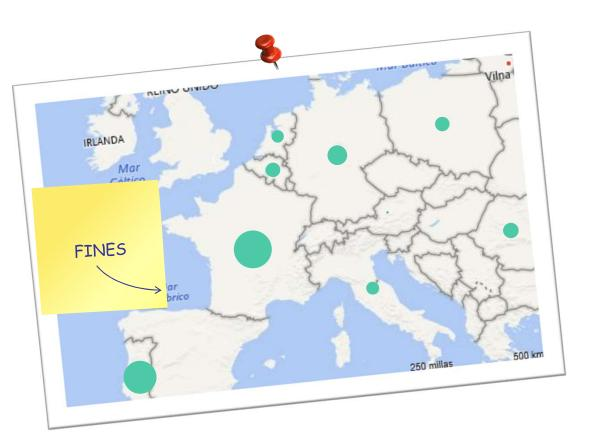
### Traffic offences and fines on foreign vehicles



### Amount of fines on foreign vehicles in 2021

Country	Traffic Offences
France	58.625
Portugal	44.078
Germany	15.737
Romania	9.850
Poland	8.627
Belgium	8.544
Italy	6.800
Netherlands	6.409
Austria	307
Total	158.977





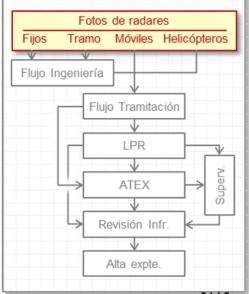




## **CTDA** (Traffic Offence Processing Centre)

- Contract based on Service Level Agreement (SLA).
- Traceability the whole process and specially the rejected images:
  - 1. Verification of metrological certificate.
  - 2. Technical double-check of radars.
  - 3. Vehicle Register look up for checking.
  - 4. Unified legal criteria.

Quality controls





#### **Results in 2021**

- $\checkmark82\%$  of radars operational.
- ✓2.797.587 fines.
- $\checkmark$  Citizens receive notifications within 7 days after the traffic offence.
- ✓ Just 1,74 % result in a written claim against the fine.
- ✓ Just 5 out of 10.000 end up in a Court of Justice.

# THANKS FOR YOUR ATTENTION

