#### ROAD SAFETY PERFORMANCE INDEX

## LUXEMBOURG AMONG THE EU



Graziella Jost, European Transport Safety Council







Car free Sunday in Brussels

### All the other week days !



- Comparaison LUX / UE
  Tués totaux
  Tués piétons
  Tués cyclistes
- Recommandations

EUROPEAN **MOBILITY** WEEK Choose. Change. Combine. http://www.mobiliteitswoch.lu/





## people died in road traffic in the EU in 2014

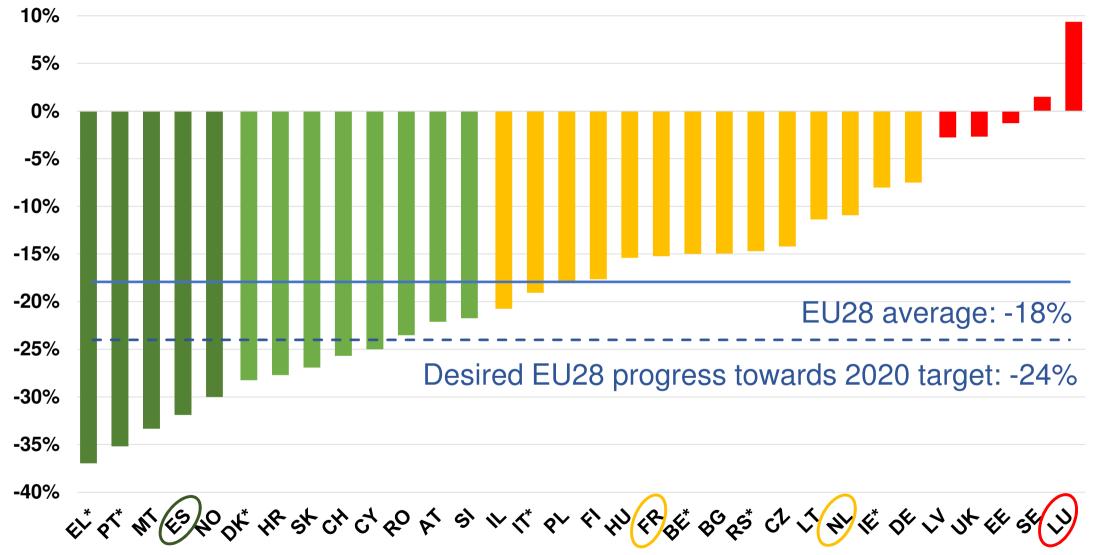


# 203,500° seriously injured in road traffic in the EU in 2014

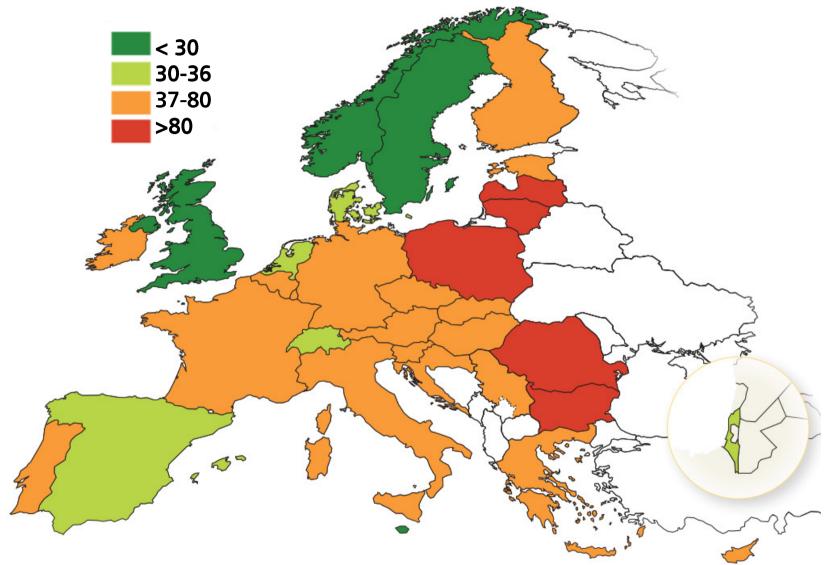
\*Data from police records in 23 EU countries



#### Percentage change in road deaths 2010-2014

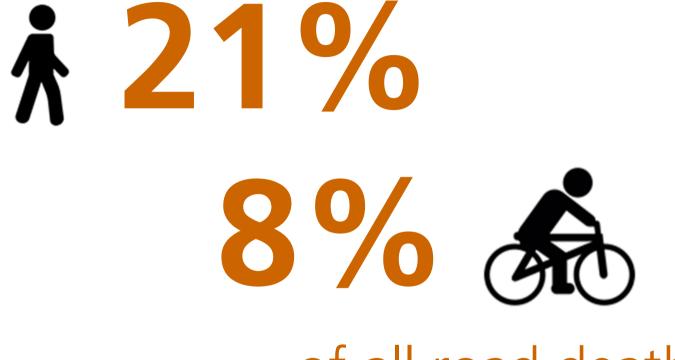


#### Road deaths per million inhabitants in 2014



# 

People died in road traffic while cycling or walking in the EU in 2013



#### of all road deaths

Average of the years 2011-2013 for the EU as a whole

## People who walk or cycle are not getting a fair share of improvements in road safety

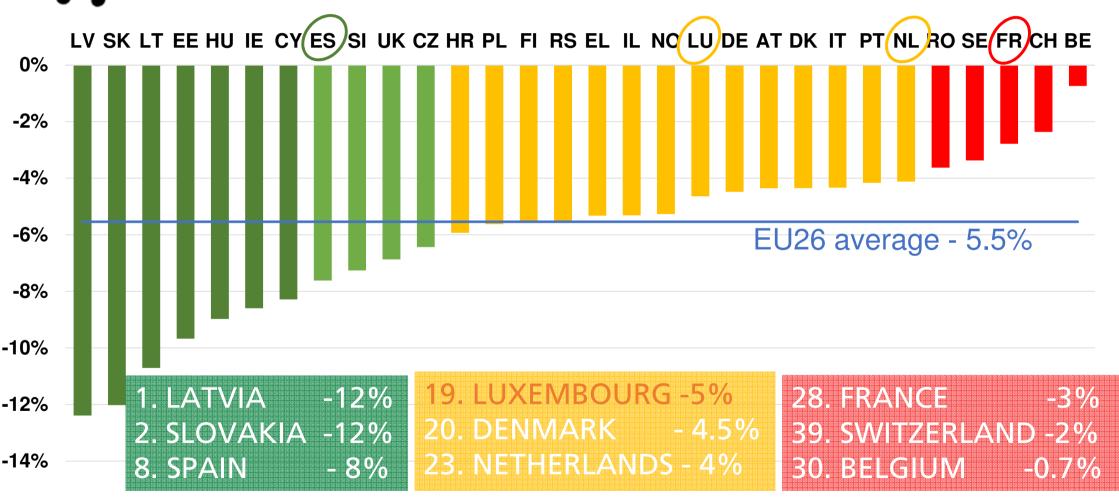


Reductions in road deaths 2002-2012

# **67** pedestrians and **6** cyclists killed in Luxembourg in the last 10 years

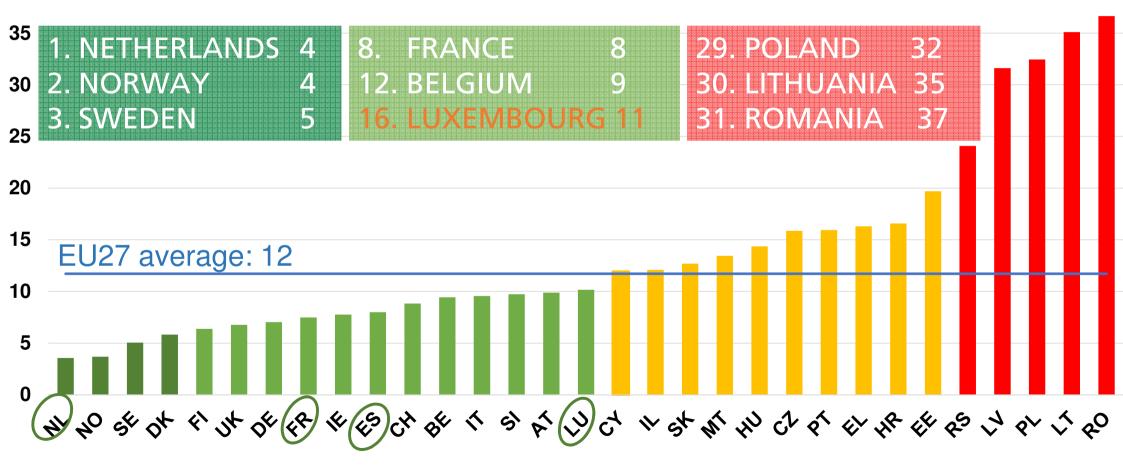
and many more seriously injured

#### Reduction in the number of pedestrian (2004 – 2013)

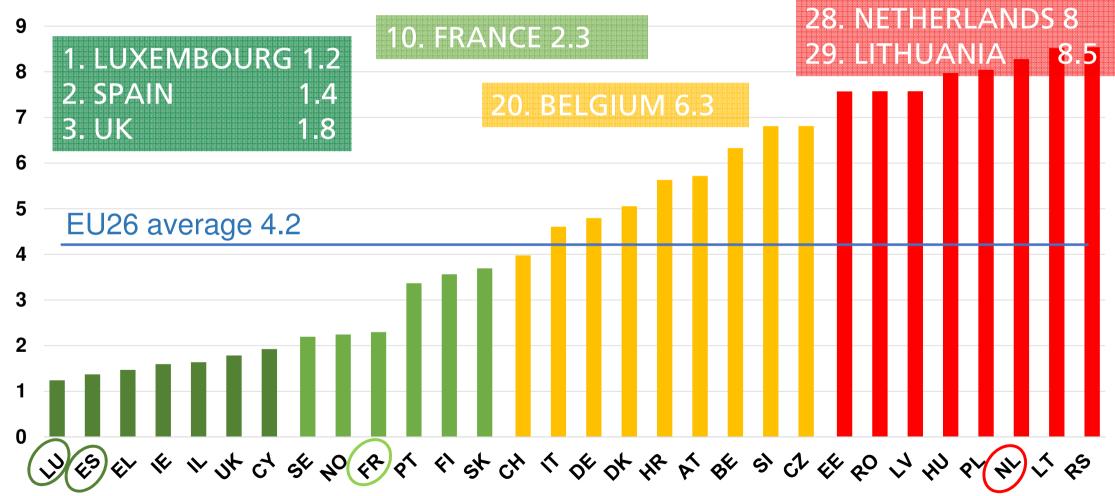


## Pedestrian deaths per million inhabitants

40





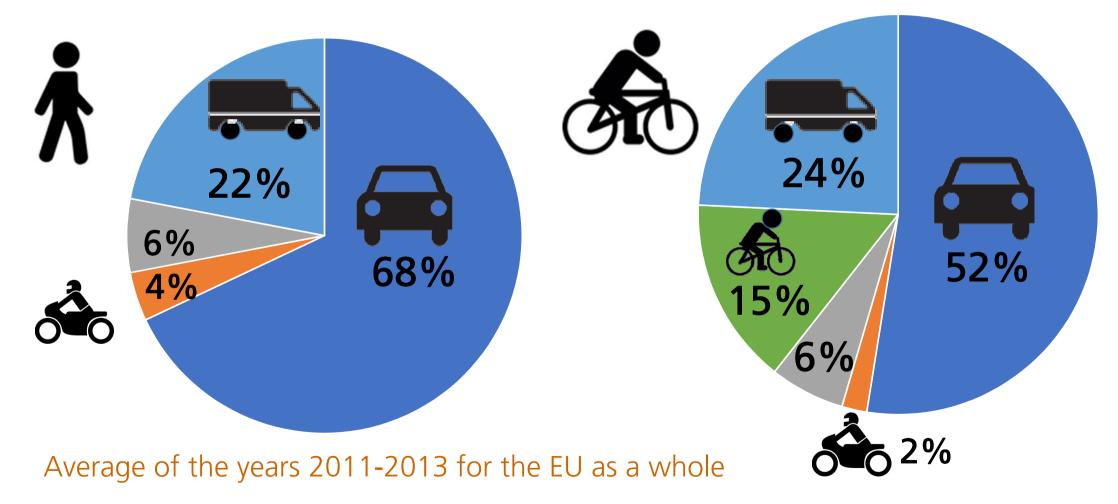


#### 69% of pedestrians and 56% of cyclists are killed on urban roads



Average of the years 2011-2013 for the EU as a whole

## 94% of pedestrians and 78% of cyclists are killed in collisions with (a) motorised vehicle(s)



### **National Cycling Plans**

- Road Safety
- Infrastructure
- Intermodality
- Communication and education
- Cycle tourism



#### Recommendations

 ✓ Modal hierarchy based on safety, vulnerability and sustainability





Shorter and safer routes for pedestrians and cyclists


# ✓ Safe and attractive infrastructure, audits

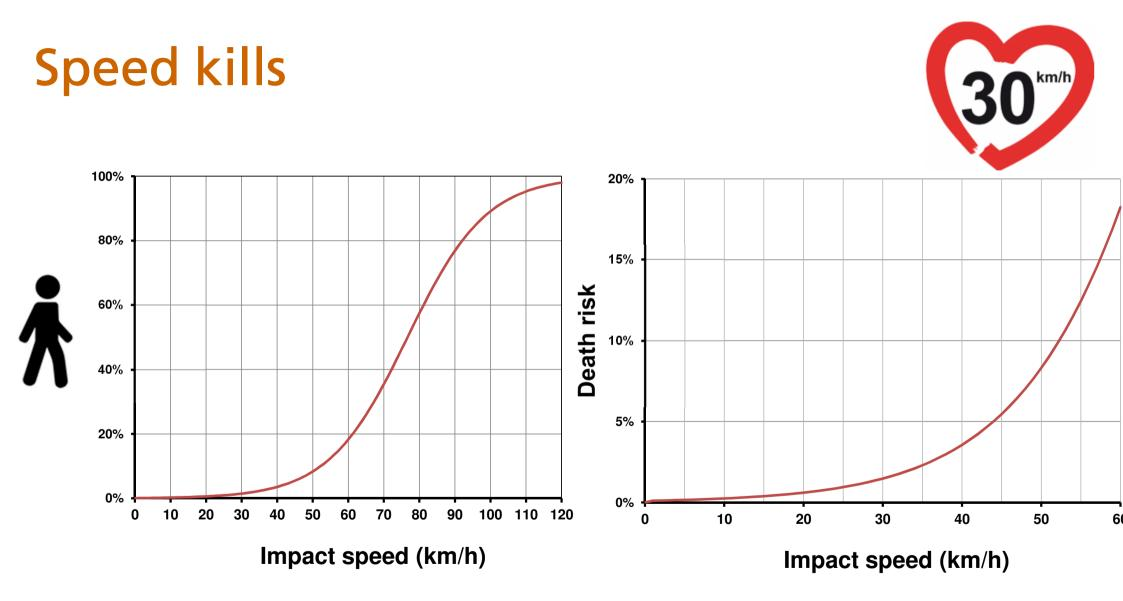




#### Physical bicycle and motorized traffic separation on fast and / or busy roads

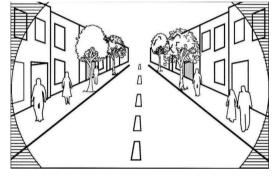
## ✓ 30 km/h zones in areas with lots of cyclists and pedestrians



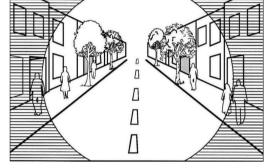


Why 30 km/h?

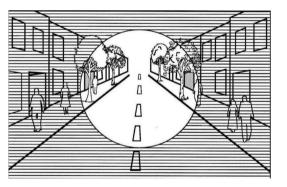
- More time to react
- Wider peripheral vision
- Visual communication
- Reduced feeling of danger
- "Livable streets"
- more walkers and cyclists







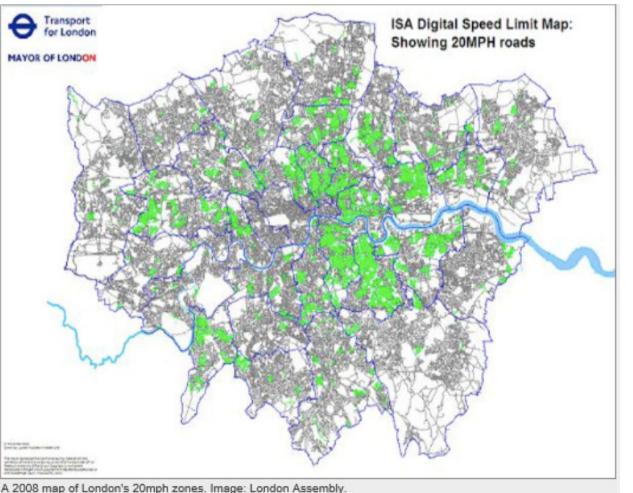




40 km/h

50 km/h

#### London - 20 mph zones 1987-2006



 42% drop in road deaths and injuries in 20 mph zones compared to

29% decrease of overall road deaths and injuries

#### ✓ Redesign of junctions



"Cycle box"



Withdrawn stop line – pre green for cyclists

#### ✓ Cyclists and trucks



In depth studies





## Watch out for cyclists!

Achtung - Radfahrer!

Require improved truck design: Lower position of driver, wind screen and transparent doors in public procurement

Campaigns

#### Recommendations

 ✓ Ensure that cyclists and pedestrians have a minimum level of traffic education





 ✓ Encourage cyclists to wear helmets and have adequate lighting when cycling in the dark

#### Call for actions at EU level

 Upgrade pedestrian protection tests for new motor vehicle and extend to protect cyclists

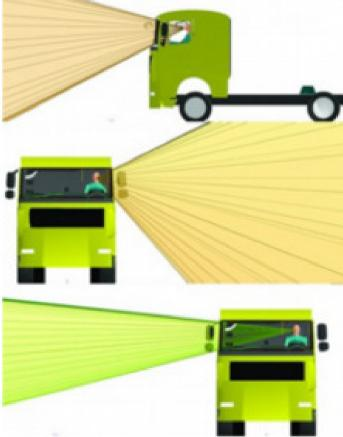


 Intelligent Speed Assistance and Automated Emergency braking for new motor vehicles

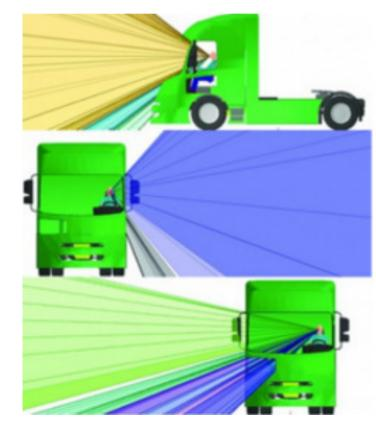
#### ✓ Improve HGVs cabin design



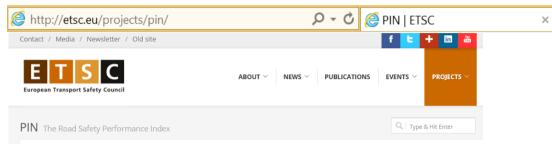




Tomorrow



#### For more information



Events

#### Publications

Cross-country comparisons on a range of different road safety topics are published in a series of PIN Flash reports. ETSC also publishes the flagship PIN Report annually, launched at the PIN conference in Brussels.



#### 9th Annual Road Safety Performance Index (PIN) Report

In 2010, the European Union renewed its commitment to improving road safety by setting a target of reducing road deaths...



events (prior to 2014) click here for the archive.

21 Sept 2015 - Walking and cycling safety - the experience of other EU countries, Luxembourg

Each year ETSC hosts the PIN Event which is also the platform for the

presentation of the PIN Award to the best performing country. ETSC

also organises PIN Talks in several member states each year. For older

21 Septembre 2015, 09:00-13:00 Ministère du Développement durable et des Infrastructures, Salle Vianden, 4 Place de l'Europe, 1499 Luxembourg...

#### June 2016 10<sup>th</sup> PIN Annual Conference *Brussels*

#### **Ť**it, **†** † **†** † † † †

#### Making Walking and Cycling on Europe's Roads Safer (PIN Flash 29)

Around 138,400 pedestrians and cyclists lost their lives on EU roads between 2001 and 2013. 7.600 were killed in...



18 June 2015 – Road Safety Performance Index (PIN) Conference, Brussels

Norway House, Brussels, 18 June 2015 Last year European progress on improving road safety slowed dramatically. At the 2015...



#### GEU Ranking EU Progress on ON Improving Motorway Safety (PIN Flash 28)

Motorways are the safest roads by design and regulation. Nevertheless in 2013, around 1,900 people were killed on the...



29 April 2015 - Tackling drink driving: what can European countries learn from one another? - Paris

Alcool au Volant: comment progresser grâce aux échanges de bonnes pratiques ? 29-04-2015, 09:00-13:00 Auditorium, Fédération française des soriéfés... www.etsc.eu/PIN @etsc\_eu graziella.jost@etsc.eu