

Eliminating Drink Driving

The Hague, 25th May 2016

Dr. Horst Schulze

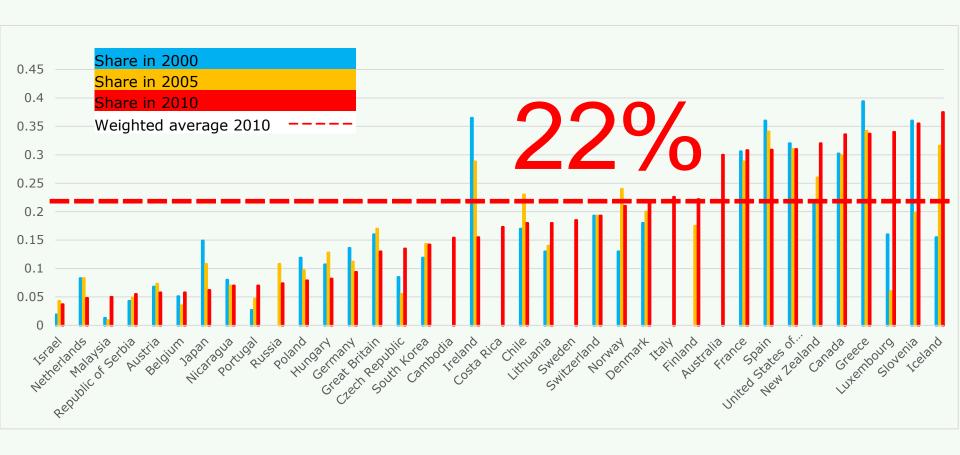
German Federal Highway Research Institute



Alcohol-related road fatalities



Share of alcohol-related road fatalities in 2000, 2005 and 2010 from official statistics



Source: IRTAD report on alcohol related crashes (not published yet)

Alcohol prevalence in Europe





• DRUID

Driving under the influence of drugs, alcohol and medicines

- 6th EU Framework Program project
- 2006-2011

DRUID - Epidemiology



Controls: Roadside surveys

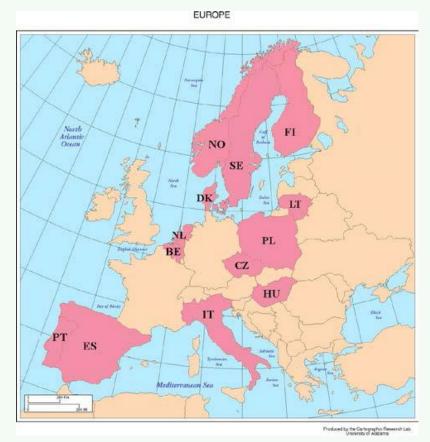
Drivers of personal vehicles Stratified sample Checked at random N = 50 000

Cases I: Seriously injured drivers

Drivers of personal vehicles Seriously injured (MAIS \geq 2) N = 2 600

Cases II: Killed drivers

Drivers of personal vehicles Killed in traffic N = 1 000

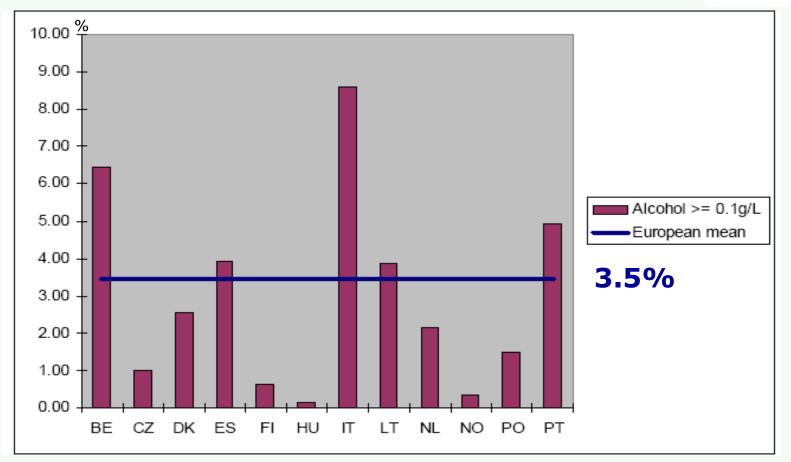


Conducted in 13 countries according to a standardized

procedure

Roadside surveys - alcohol



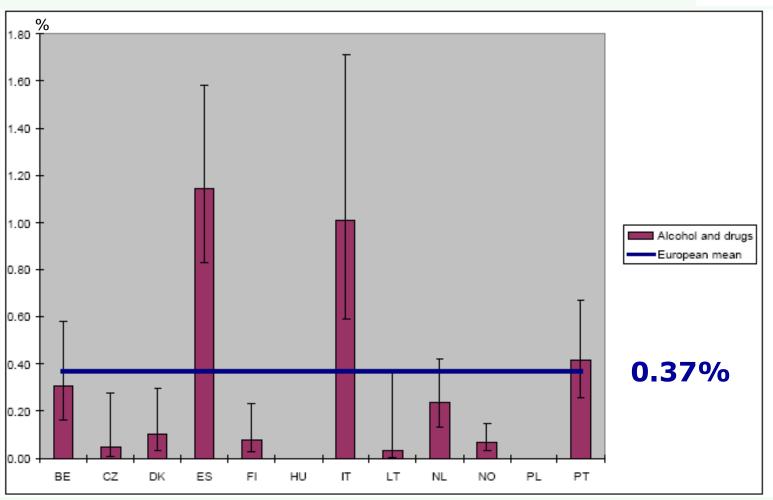


- Most prevalent periods: weekend nights, week nights (22:00-04:00)
- Alcohol 2-4 times more prevalent in male than in female drivers
- Alcohol most prevalent among male drivers 50+

(D 2.2.3)

Roadside surveys – alcohol and drugs



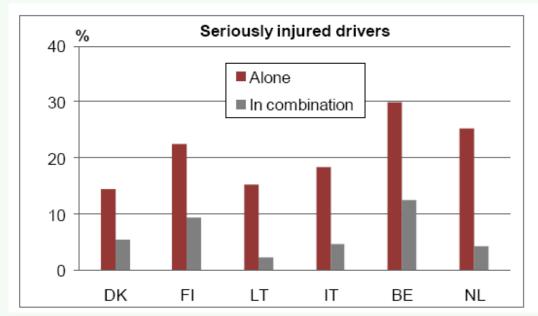


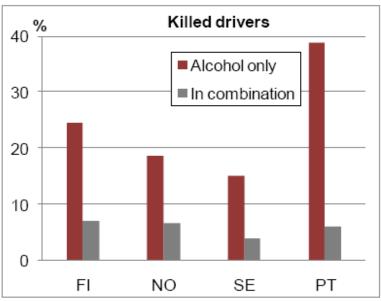
Combination: any drug + alcohol

(D 2.2.3)

Seriously injured and killed drivers





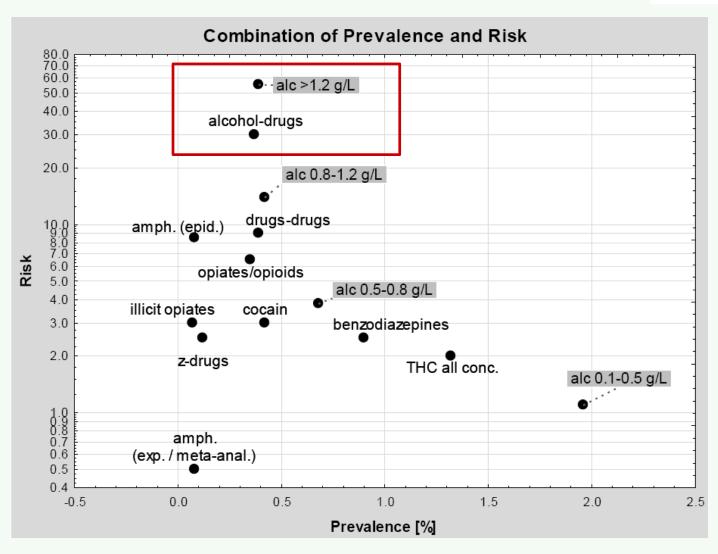


 Alcohol was the most prevalent substance in seriously injured and in killed drivers

(D2.4.1)

Prevalence and risk





(D1.3.1, p. 116)

DRUID – recommendations



	Alcohol
Target groups	 ♂ < 35 years ♂ > 50 years Addicts
Legal regulations	 BAC 0.5g/L ☺ BAC < 0.5g/L: novice and young drivers combined consumption
Enforcement	Focus on alcohol
Rehabilitation measures	EU-wide harmonization
Withdrawal	 EU-wide harmonization 3-12 months Combination of conditional withdrawal and treatment Zero alcohol limits for young, novice and professional drivers
Future investigations	Evaluation of countermeasuresAlternative empirical methods



Alcohol ban for novice drivers

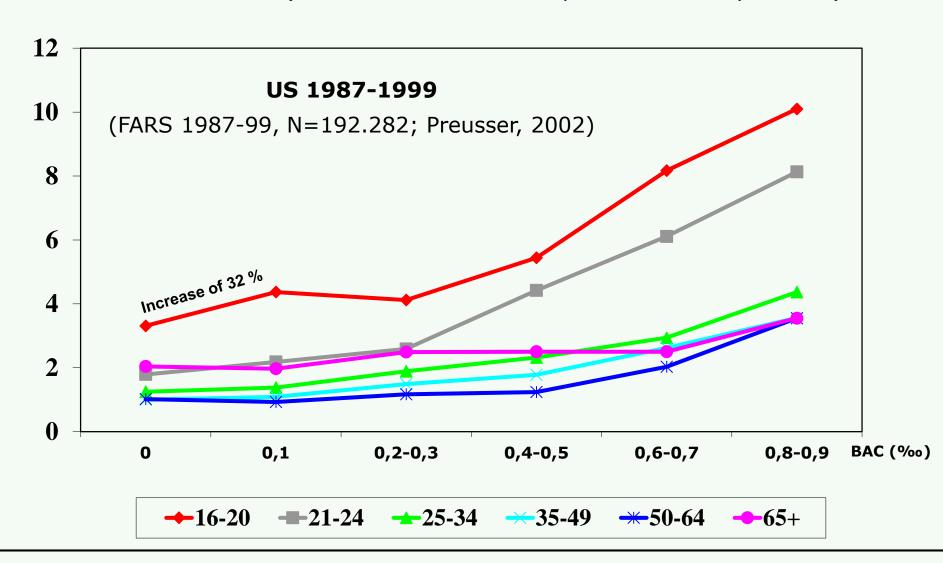


Even a small blood alcohol concentration may impair driving ability of young, inexperienced drivers significantly.

Accident risk - Preusser (2002)



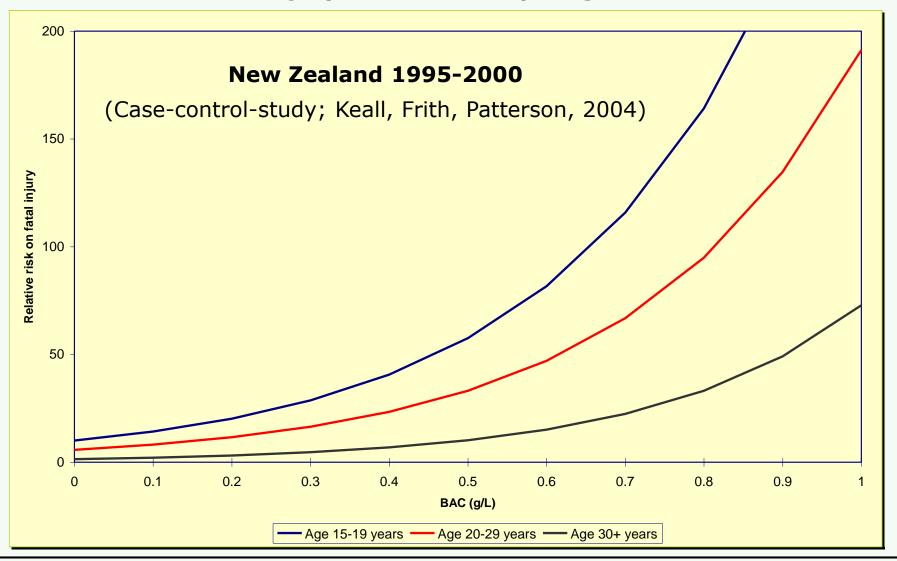
Relative accident risk (reference value are unimpaired 35 to 49 year olds)



Accident risk - Keall et al. (2004)



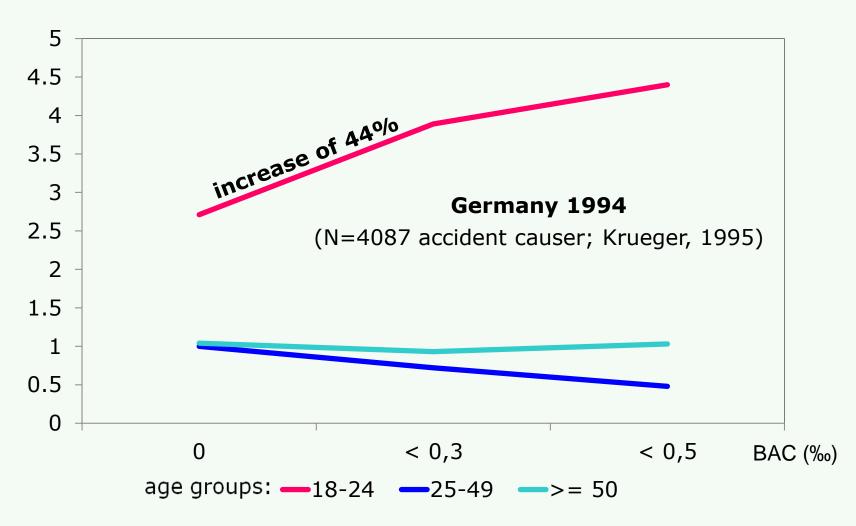
Relative risk on fatal injury and BAC-level per age band



Accident risk - Krueger (1995)



Relative risk (reference value are unimpaired 29 to 49 year olds)



International Evaluations



Alcohol ban for novice drivers

- US, Canada:
 - Reduction of fatalities between 11% and 33%

Austria:

- 0.1 ‰ alcohol limit in combination with the introduction of the probationary driving licence
- Reduction of the proportion of drunk novice drivers (BAC above 0.8 ‰) that were involved in accidents with serious injuries or fatalities to 16.8%

Acceptance of alcohol prohibition (Germany)



Survey on alcohol ban for novice drivers (DEKRA, N=1100, 2007)

- 86.4% of drivers of all ages welcome the new regulatory
- 83.5% of the 16 to 26 year olds

FORSA-Survey made on behalf of the "Stern" (18- to 25 year old, N=1001, 2007)

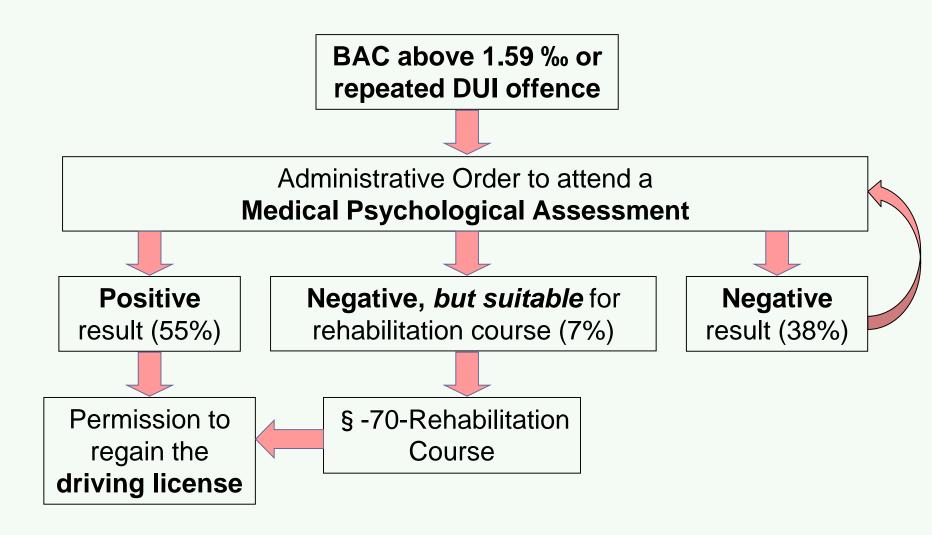
92% argue for a total ban on alcohol for novice drivers

Internet-survey DVR (novice drivers, N=14,000, 2006)

82% argue for a total ban on alcohol for novice drivers

Medical Psychological Assessment (Germany)







Drink driving

- High prevalence rates in Europe, but national differences.
- High accident risk (seriously injured road users, fatalities)
- High risk group: novice and young drivers
- Alcohol ban for novice drivers:
 - High reduction rates regarding accidents with serious injuries or fatalities
 - High acceptance

