Institute for Transport Studies



The Science Behind Intelligent Speed Assistance

Oliver Carsten
Institute for Transport Studies
University of Leeds
UK





Speed and crash risk



Speed



"Speed remains a very important risk factor. It has a greater effect on the number of accidents and injury severity than almost all other known risk factors."

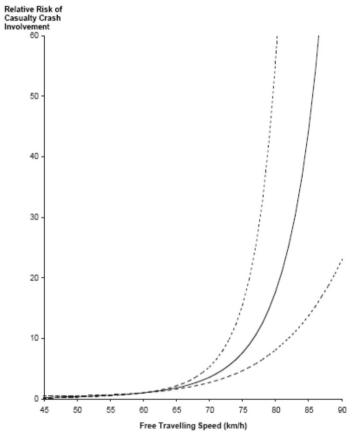
Rune Elvik, *The Power Model of the relationship between speed and road safety:* Update and new analyses (2009)



We know a lot about speed and risk







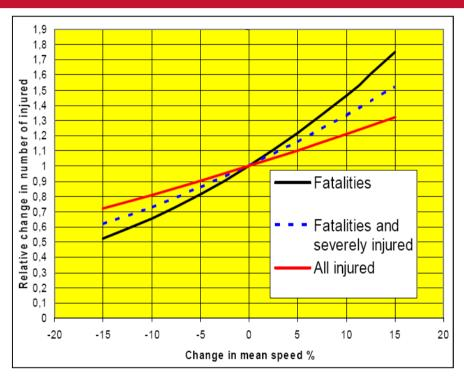


Severity: the power model



Andersson and Nilsson, 1997; Nilsson, 2004; Elvik et al., 2004; Elvik, 2009:

- Injury accidents go up approximately with the proportionate change in speed squared for a length of road
- Serious injury accidents with speed cubed
- Fatal accidents with speed to the fourth power

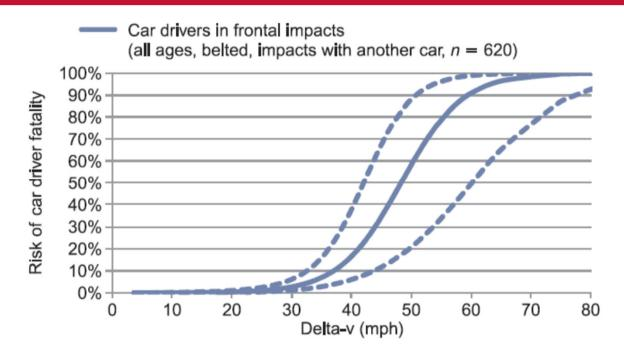


Source: Nilsson, 2004



Collision speed and the risk of car driver death in frontal collisions



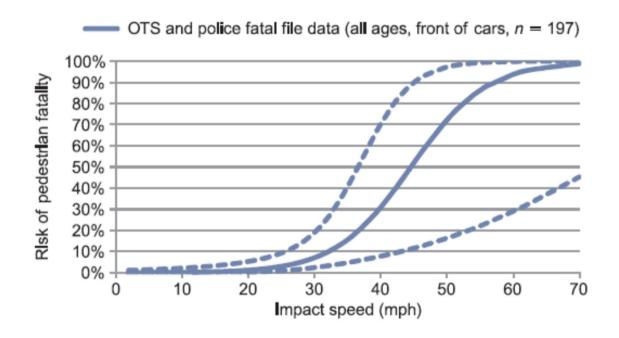


Source: UK DfT, 2010 (dashed lines show 95% confidence interval)



Collision speed and the risk of pedestrian death



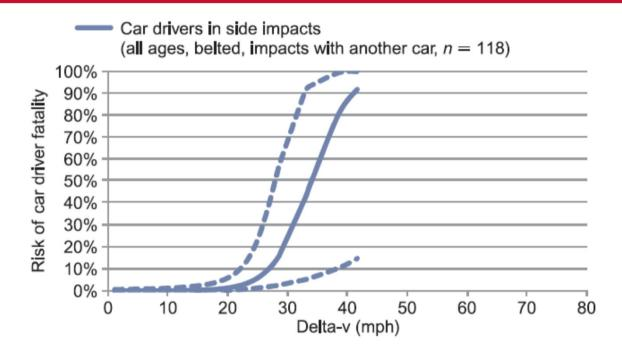


Source: UK DfT, 2010 (dashed lines show 95% confidence interval)



Collision speed and the risk of car driver death in side collisions





Source: UK DfT, 2010 (dashed lines show 95% confidence interval)



Does Sweden (still) have a speeding problem?



- 54% of cars and vans vehicles were driving above the speed limit on motorways in 2012 (ETSC, 2015)
- 36% of all vehicles exceeded the speed limit on municipal roads in 2015 (Vadeby and Anund, 2016)



Real-world trials



Sweden 1999-2002

Denmark (2000-2001 and 2005-2008)

Finland (2001-)

ISA-UK (2001-2006)

Two projects in Belgium (2001-2002)

France (2002-2006)

Austria (2003-2004)

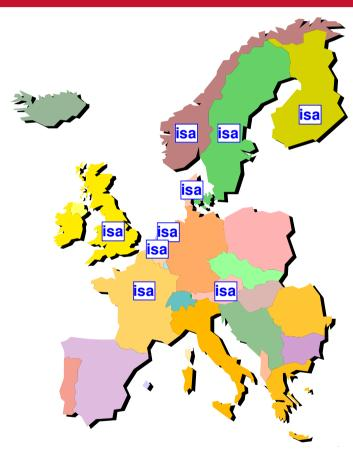
Norway (2005-)

+

Australia (TAC SafeCar and NSW)

Japan (Soft Car)

USA





What is the impact of ISA on driver behaviour?



The ISA-UK trials



2 urban trials(1 private motorists, 1 fleet)

2 rural trials(1 private motorists, 1 fleet)

79 drivers with a mix of:

Younger / older
Male / female
Speeding intenders / non-intenders



An overridable assisting system

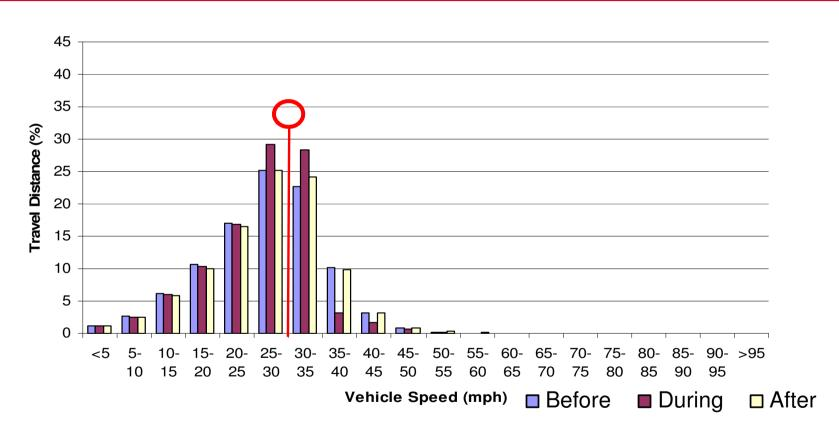
UNIVERSITY OF LEEDS

- System that limited speed to the prevailing limit (no acceleration beyond limit)
- Drivers could override at will
- Vibration on throttle pedal to prevent overthrottling



Speed distribution on 30 mph (50 km/h) urban roads

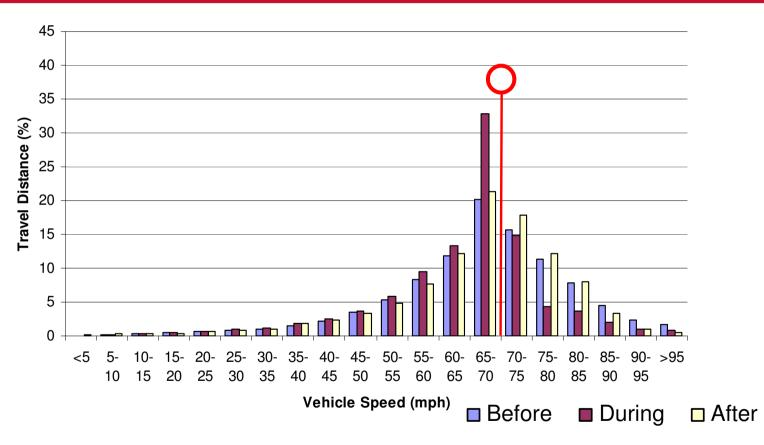






Speed distribution on 70 mph (110 km/h) roads







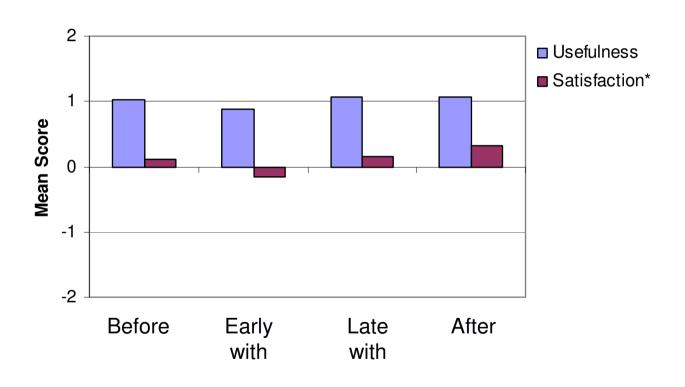


What about driver attitudes?



Acceptability

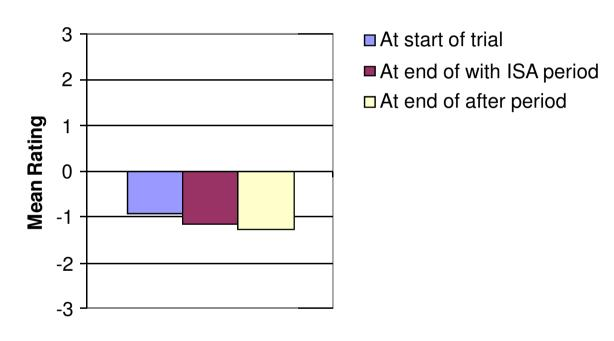
UNIVERSITY OF LEEDS





Intention

UNIVERSITY OF LEEDS



Mean intention to speed





How many crashes would ISA save?



Method for estimating accident reductions with ISA



- Based on models from the literature relating speed to crash risk (e.g. Kloeden et al., 2001, 2002)
- These models have been calculated from real-world data
- They are not drawn from the police reported contributory factors for accidents



Great Britain: estimated risk reduction by type of ISA




Estimated Reduction in Injury Accidents for Vehicles with ISA

ISA Variant	Reduction	
Advisory ISA	-2.7%	
Assisting (Overridable) ISA	-12.0%	5
Assisting (Non-Overridable) ISA	-28.9% 	= -50 for fa
		crash



The prediction from the Swedish trials





"If everyone had ISA, there could be 20% fewer road injuries in urban areas."

(Biding and Lind, 2002)



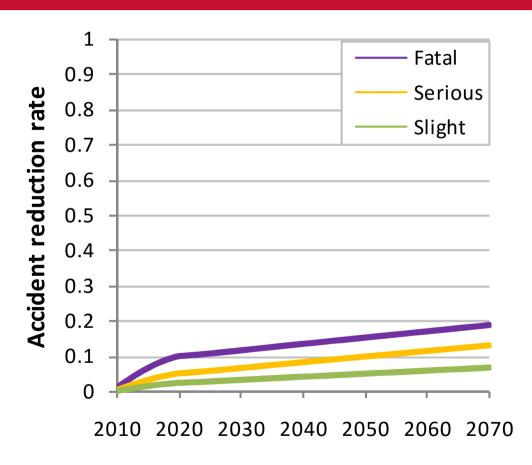


What is the importance of regulation?



GB accidents saved over time for under the Market Driven scenario

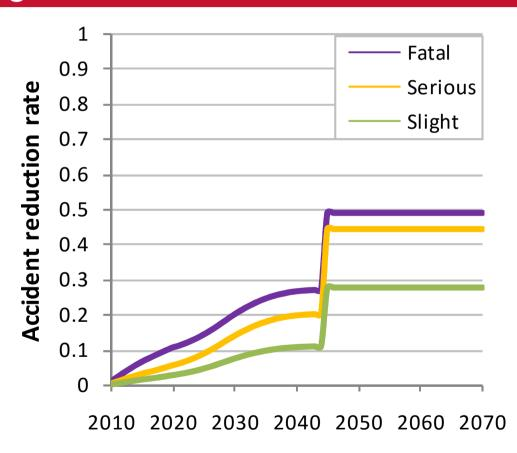






GB accidents saved over time for the Regulation scenario







Comparison of predicted outcomes



GB Crashes Saved from, 2010 to 2070

	Slight Crashes	Serious Crashes	Fatal Crashes
Market Driven scenario	4%	8%	13%
Regulation scenario	15%	25%	30%

• Benefit to cost ratios (accidents + fuel + CO₂):

– Market Driven scenario 3.4

Regulation scenario 7.4







- Both scenarios are winners
- The harder the push for ISA and the "stronger" the system, the greater the benefits
- Shows the importance of regulation
- Much of the potential of ISA, e.g. to replace traditional and costly traffic calming, was not counted



Confirmation from Norway



Vaa et al. (2014) examined the safety potential for Norway of a number of driver assistance systems, including Adaptive Cruise Control, alcolocks, seatbelt reminders, Electronic Stability Control and fatigue warning.

Their conclusion was:

"The most effective driver support system is ISA."





Thank you for your attention!

o.m.j.carsten@its.leeds.ac.uk



