

ETSC Safe & Sober – Alcohol interlocks and the fight against drink-driving

Alcohol interlocks in Finland

22 April 2015, Lisbon

Marita Löytty, Special Adviser

Responsible traffic. A joint effort.

Content



1. Finland: facts and number of DUI* cases

2. Rehabilitation programme for DUI offenders

- a. The facts
- b. The steps
- c. The evaluation study
- 3. Alcohol interlocks mandatory in school and day care transport
- 4. Tips to get started

* **D**riving **U**nder the **I**nfluence (of alcohol)



Finland: facts



Area 338 432 m2 (10 % lakes)

5,4 million inhabitants3,6 million driving licences5,0 million vehicles

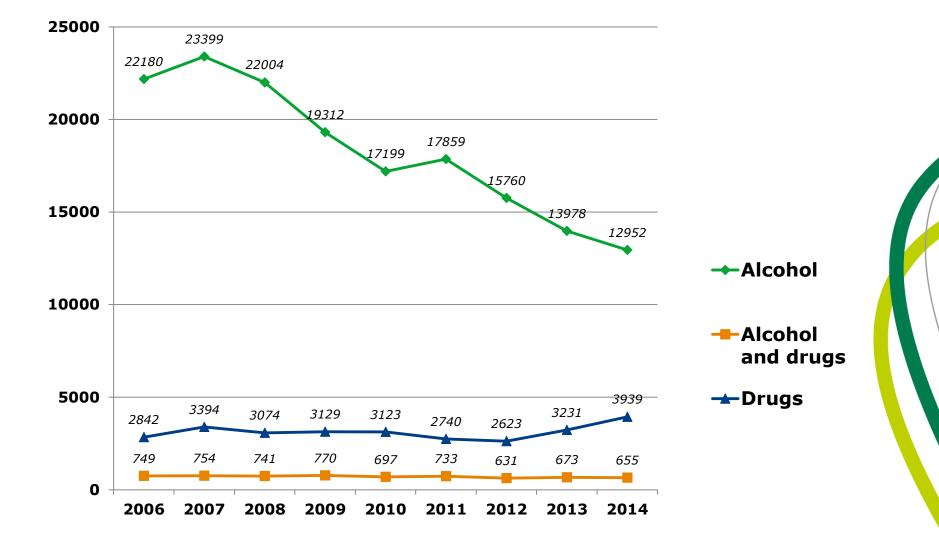
BAC-limit: 0,5 ‰

Road traffic accidents:

- \sim 20 % of deaths and
- \sim 10 % of injuries related to DUI









Rehabilitation program with alcohol interlocks – the facts



- A trial July 2005 June 2008 → Permanent since July 2008
- Voluntary for DUI offenders (the offender may apply for the alcohol-interlock-controlled driving licence, instead of being banned from driving)
- Approximately 500 new participants each year
 - The participation rate is rather low (still), as the driving bans for a DUI offence are fairly short in Finland → For many drivers a short driving ban is more appealing choice than investing in an alcohol interlock device.
 - The plan is to get the courts to order the interlock program to all DUI offenders. However, it would still require a consent from the offender (as e.g. they all do not own a vehicle, and they may not afford the program).
- Program duration 1–3 years (court decides)
- Costs for the participant ~150€/month
- Brochure in English: <u>http://www.poliisi.fi/instancedata/prime_product_julkaisu/intermin/embeds/poliisiwwwstructu</u> <u>re/27627_alkolukkoesite_suomi_muokattu2_EN.pdf?2577f39c4d2ad288</u>

Rehabilitation program with alcohol interlocks – the steps



- DUI offender is caught by the police
 - The police informs the offender about the interlock possibility

The offender

- \rightarrow gets the alcohol interlock installed and the vehicle inspected
- \rightarrow visits a doctor or an another health care professional
- ightarrow submits the driving licence application to the police
- \rightarrow receives a driving licence with national code 111 (interlock)
- \rightarrow takes the interlock to log-data read-out every 60 days
- → after the mandatory period, may get the interlock removed from the vehicle, or instead, may leave the device in the vehicle (with voluntary use settings applied, e.g. no running re-tests, no data read-out)



The evaluation study published in February 2013

- Trafi Publications 6/2013 (in English): "Effectiveness and impact of alcohol interlock-controlled driving rights"
- <u>http://www.trafi.fi/palvelut/julkaisut/2013_julkaisut/effectiveness_and</u> <u>impact_of_alcohol_interlock-controlled_driving_rights</u>

The study included

- A survey (questionnaire) to all the drivers in the interlock program since July 2008 (N=1569; response rate 45 %)
- An analysis of the drink-driving offences before, during and after the interlock period
- > An analysis of the interlock log data
- > Interviews with the relevant authorities within the process



The evaluation study



Population

- The average age of the participants in the alcohol interlock program was 51 years. The youngest was 20 years old, the oldest 82.
- 84 % of the drivers were male.
- 1.4 % of the participants had died before the end of the interlock program. In 37.5 % of the cases the cause of death was related to alcohol.
 - In general population the mortality rate is around 1 %. Alcohol related causes of death account for about 6 % for men and 2 % for women.

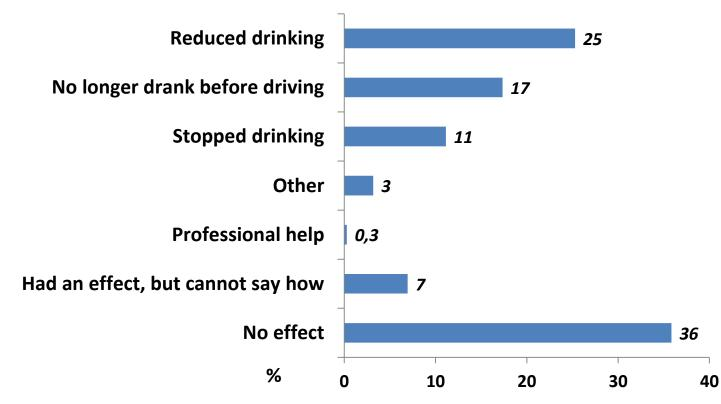
After the mandatory period

 At least one third of the drivers leave voluntarily the alcohol interlock device fitted in their vehicle after the mandatory period of 1–3 years!



The evaluation study: effect on alcohol use

How did/does the alcohol interlock affect the use of alcohol for you?





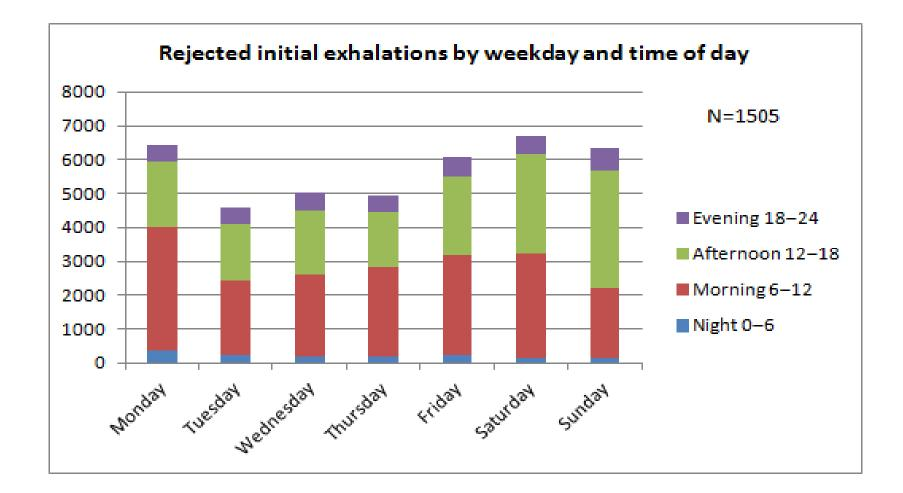
The evaluation study: prevented DUI cases

- The alcohol interlock log data for about 4 years was analysed out of 1505 interlocks used by the DUI offenders.
- Alcohol interlocks used by the offenders had prevented at least 12 000 instances of driving while under the influence of alcohol (≥ 0.5 ‰; the legal limit) in Finland.
- Overall the alcohol interlocks had prevented over 40 000 times a driver who had "had a few" (≥ 0.2 ‰; the limit set to the interlocks) to start the vehicle for driving.









The evaluation study



Best things about using an alcohol interlock

- Keeping one's driving licence was felt to be the largest benefit (95 % of all the respondents).
- More than half (58 %) of the drivers also appreciated the certainty that they would not accidentally set out intoxicated.
- One-third of the drivers kept their jobs thanks to the interlock.
- The emphasis on traffic safety was also valued (28 %).
- Free-form answers listed getting sober as a benefit, as well as the fact that the interlock "teaches one to think" and reminds of "the dangers of the drink".
- Some drivers viewed the interlock as a friend and travel companion: "I drive a Renault and I've named the alcohol interlock Pierre. Pierre tells me when it's safe to drive. Above all, the interlock is a health instrument and a friend."

The evaluation study



Worst things about using an interlock

- Waiting time for the device to warm up (59 % of all the respondents) and
- rather high expenses (57 %) were seen as the worst aspects of using an alcohol interlock.
- Almost half (54 %) of the respondents considered re-tests while driving to be unpleasant, and many felt them to be a safety hazard*. The interval of randomly required re-tests was felt to be too frequent**.
- Exhaling in public was felt to be awkward by 43 % of the respondents. Many also described the attitude of outsiders as suspicious or negative.

* in re-test the driver has time period of 6 min to give a breath sample ** first re-sample required in 5–10 min, after that every 30–45 min

Finnish Transport Safety Agency 14

- The evaluation study: Recidivism
 - More than half of the drivers had been convicted of DUI several times before applying for the alcohol interlock driving licence.
 - 3.3 % of the drivers were caught for DUI during their period of alcohol interlock controlled driving licence (most likely with another vehicle, not fitted with an interlock).
 - After the end of the alcohol interlock supervision period,
 2.5 % of the drivers were caught for a DUI offence.
 - The recidivism rate of alcohol interlock users seems to be significantly smaller than that of all DUI offenders, as generally the recidivism rate in Finland is at least 30 %.





Alcohol interlocks mandatory in school and day care transportation



Background

- The share of professional drivers of all DUI cases (caught by the police) in Finland is estimated to be around 8–9 %.
- In 2006 the Ministry of Transport and Communications gave a recommendation to use alcohol interlocks in all professional school and day care transports.
- In 2008 alcohol interlocks had been taken in use for these transports in 17 municipalities only (total number of municipalities more than 400).



Alcohol interlocks mandatory in school and day care transportation



Since August 2011 the Act:

"If the transportation is organised by a municipality, municipal federation, school or institute as charter transport and support from a municipality or state is obtained, a vehicle equipped with an alcohol interlock must be used for:

- the transportation of pupils participating in preschool, primary school or voluntary additional basic education teaching;
- the transportation of pupils participating in upper secondary education; and
- 3) day-care transportation".



Tips to get started



DUI offenders

- Learn from other countries and jurisdictions that have widely implemented interlocks (e.g. Sweden, the Netherlands)
- Involve all the relevant national authorities and key stakeholders in planning a national trial
- Start a trial with voluntary DUI drivers; gather feedback, modify the process if needed
- Plan e.g. how often to ask the offenders to download the log data and how to use the data (e.g. several "red" breath samples → any consequences for the driver?)
- Support the driver to reduce his/her alcohol use (get the health care sector involved)
- An alcohol interlock is a chance to keep on driving safely

 \rightarrow Motivate as many drivers in the program as possible, as the general DUI recidivism rate is around 30 %!

Tips to get started



Commercial transport

- Include the requirement for alcohol interlocks in public tenders
 - E.g. Helsinki Region Transport in 2012: "Alcohol interlock is a mandatory equipment in all new busses. The transport company gets extra points, if an alcohol interlock is retro-fitted also in busses that are already in use."
 - E.g. Road Maintenance contracts since 2012: "All the vehicles that require a valid professional competence (CPC) from the driver, need to be equipped with an alcohol interlock."
- Explain that the commercial drivers in general are not thought of being drink drivers, but that the use of alcohol interlocks ensures the quality and safety of the transports and promotes the overall safety culture of transportation companies
 - One accident caused by a drink driver may cost several times more to a transportation company than investing in interlocks.

Thank you!

Questions?

marita.loytty@trafi.fi



Finnish Transport Safety Agency

Kumpulantie 9, 00520 Helsinki PO Box 320, FI-00101 Helsinki, Finland Telephone +358 29 534 5000 www.trafi.fi

