#### Working To Save Lives




#### **Road Safety Considerations for Employers**

Mr. Michael Rowland

Director of Road Safety, Research & Driver Education

#### **Driving for Work**





#### Road Safety Strategy 2007-2012

'Develop a template for employers on employee road safety education which can be rolled out nationally'.



#### Road Safety Strategy 2013 – 2020

'There is a need to make employers aware of the need to implement stringent road safety policies'.

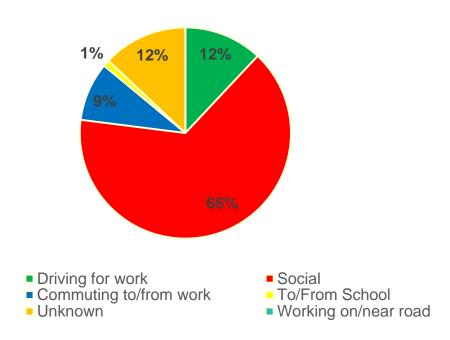


## RSA Collision Data: 1 in 8 drivers injured on our roads in 2014 were driving for work at the time

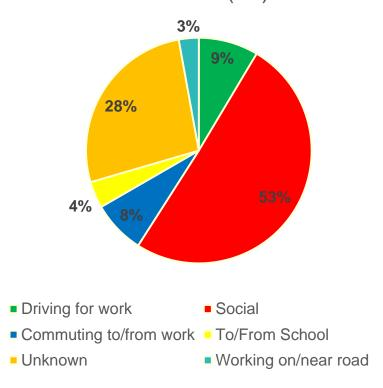


#### Trip Purpose of killed/injured drivers





#### All drivers killed (76) in 2014



Source: RSA Collision Database 2014

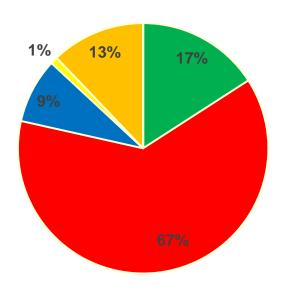
Note: 2014 data is provisional and subject to change

## Pre-Crash Behaviour Study: 1 in 6 drivers involved in fatal collisions from 2008-2012 were driving for work at the time



#### **Trip Purpose**

All drivers involved in *fatal* collisions 2008-2012 (1,187)



Pre-Crash Study: Fatal investigation files likely to yield very accurate recording of trip purpose. (RSA Collision Data Base reflects preliminary information at scene of collision.)

- Driving for work
- Commuting to/from work
- Unknown

- Social
- To/From School
- Working on/near road

Source: RSA Pre-Crash Behaviour Study; A review of all fatal investigation files for 2008-2012 at GNTB

### Does your organisation need to manage fleet safety?



- Does your organisation operate vehicles for work?
- Do your employees drive for work purposes?
- Do employees or others drive on your premises?
- Do you provide employees with personal vehicles?
- Do you contract transport services?

If the answer is "yes" to any of the above, executive management are responsible for ensuring appropriate systems and controls are in place and that they are operating effectively.

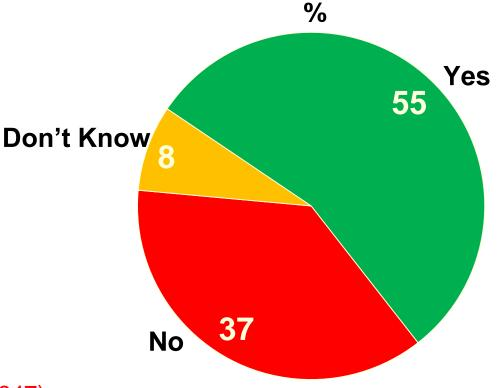
#### **Progress on DFW Policy Implementation**



Does Employer have Health & Safety Policy on Driving?

(All Motorists who Drive for Work (121)

23% of motorists in employment "drive for work" \*




\*Based on all drivers in employment (647)
Source: RSA Survey of Driver Attitudes & Behaviour 2014

#### **Driving for Work – Adelle's Story**




#### **Killer Behaviours**















## Self reported speeding: Motorists who DFW are more likely than the average motorist to admit to speeding on urban & rural roads



Speeding 'Have you ever…'	% Yes All drivers (1,061)	% Yes DFW (151)
Exceeded <b>50km/h</b> speed limit by less than 10km	16%	28%
Exceeded <b>50km/h</b> speed limit by more than 10km	9%	21%
Exceeded 100km/h speed limit by less than 10km	14%	29%
Exceeded 100km/h speed limit by more than 10km	7%	16%

Source: RSA Driver Attitudes & Behaviour Study November 2014

## Speeding – Trucks, Artics & Single decker buses are more likely to speed on rural roads than cars











Source: RSA Free-Speed Survey 2014

### Killer Behaviours: Motorists who DFW are more at risk



Those who DFW are more likely to admit that they:

- ★ Fell asleep at the wheel 18% (11% for all drivers)
- Driven after alcohol 18% (11% for all drivers)
- ★ Always use handsfree phone when driving 30% (12% for all drivers).
- × Admit to being a 'manipulator' 41% (32% for all drivers)







Higher incidence of being involved in a collision 17% vs 8% Higher incidence of being involved in a near miss 43% vs 27%

Source: RSA Driver Attitudes & Behaviour Study November 2014

### Car Maintenance: Motorists who DFW are more savvy



Those who DFW are more likely to state they know how to:

- ✓ Check oil levels in car 93% (85% for all drivers)
- ✓ Check air pressure in tyres 94% (81% for all drivers).
- ✓ Check tyres/tread depth in car 88% (74% for all drivers).
- ✓ Those who DFW are more likely than average to state that they check their car for each of these on a regular basis.

#### **BUT**

★ Those who DFW are slightly more likely to have bought partworn tyres, rather than new tyres 21% (14% for all drivers)

Source: RSA Driver Attitudes & Behaviour Study November 2014

#### Where to next?



- Interagency cooperation awareness raising
- Awareness campaigns targeting low level speeding, fatigue and distracted driving
- Target employers
- Exemplars / case studies
- Targeted enforcement / technology
- Research Data Collection
- ISA





# Safer Roads. Only **YOU** can get us there.

Thank You