

Pin talk - Germany



24 November 2016

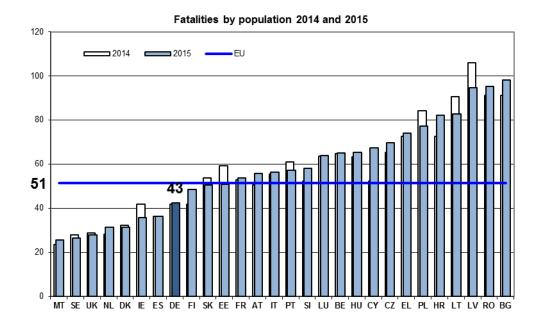
Sabine AMIRDSCHANJAN

European Commission



Fatality rates 2015

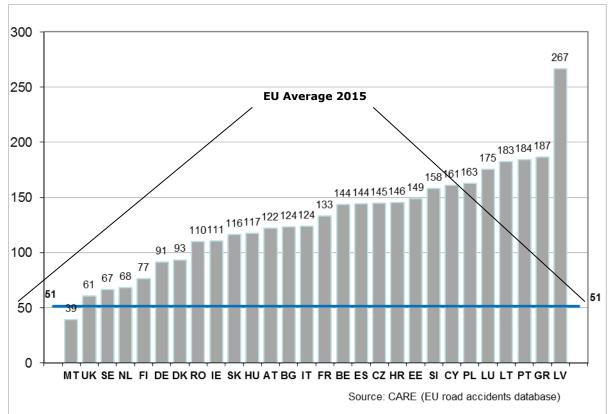






Fatality rates 2000 (deaths/million inhabitants)







Contributing factors

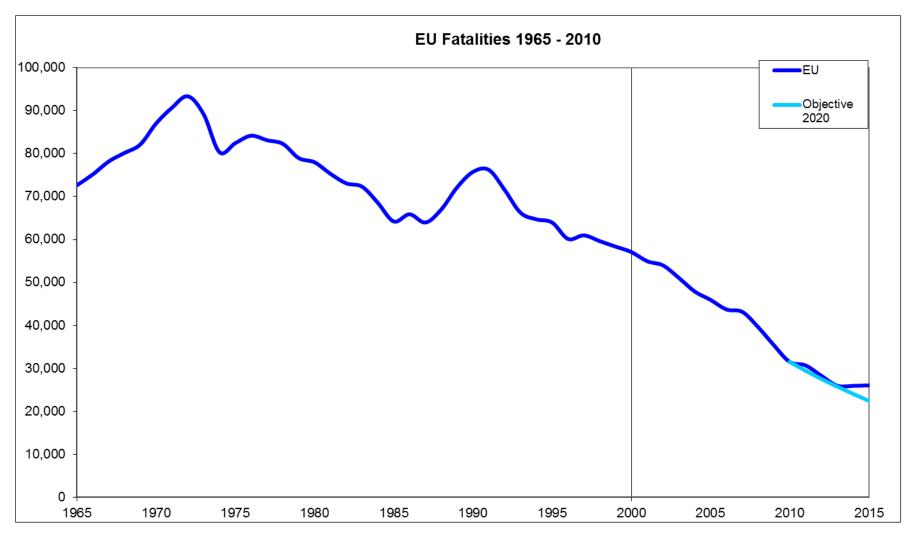
- making road safety a political
- cooperation across borders for a European road safety area
- adoption of target setting
- continuous monitoring of results
- education and awareness campaigns



Main achievements

- Legislation on type-approval and on technical inspections of vehicles
- Legislation on seat belts
- Legislation on infrastructure safety management
- The legislation on cross-border enforcement
- The collection of accidents data using the same definitions and methodology across the EU








WHITE PAPER 2011: Towards a 'zero-vision' on road safety



POLICY ORIENTATIONS ON ROAD SAFETY 2011 - 2020



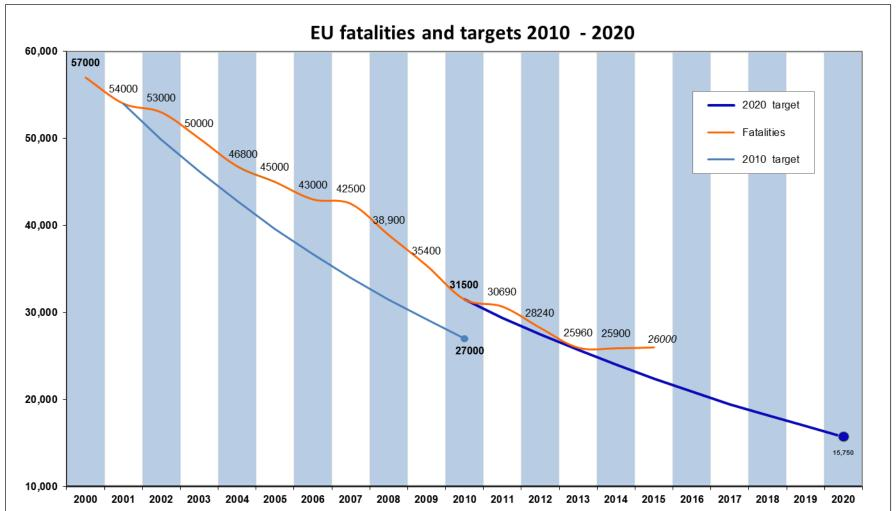


The "-50%" objective

• A political & global commitment

- 43% achieved (2001 2010)
- - 17% achieved (2010 2015)





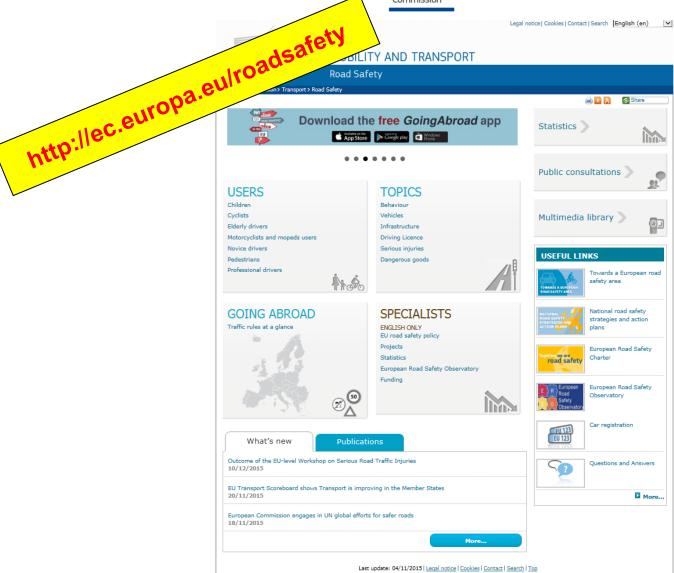


EU target of halving the number of road deaths by 2020

- Extremely challenging
- New technologies can contribute
- Road users behaviour will continue to be central
- Exchange of good practices between all road safety actors



European Commission





Thank you

Sabine.AMIRDSCHANJAN@ec.europa.eu