The Road Safety Performance Index within the framework of the EU road safety policies

19 September 2016, Bratislava Antonio Avenoso



European Transport Safety Council







Road Safety Performance Index (PIN)

Ranking EU countries' performances

Monitoring EU transport safety policy



SOBER MOBILITY ACROSS ROAD TRANSPORT









SAFE & SOBER



The PIN Programme



- Experts from the 32 participating countries (including all EU Member States)
- Steering group
- Project team in the ETSC secretariat





Verkehrssicherheitsra



Statens vegvesen





people died in road traffic in the EU in 2015

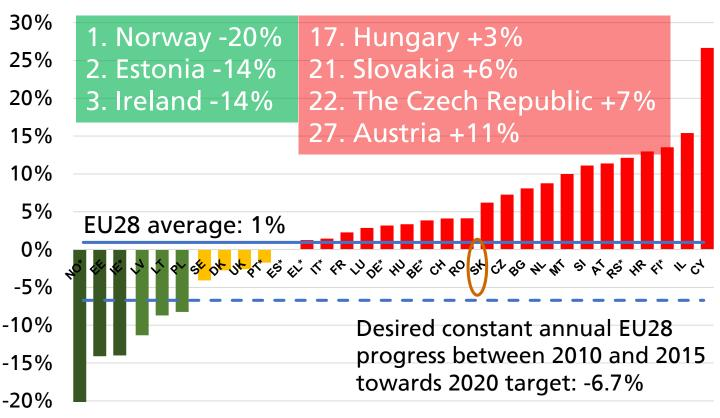


+ 1 % First increase in road

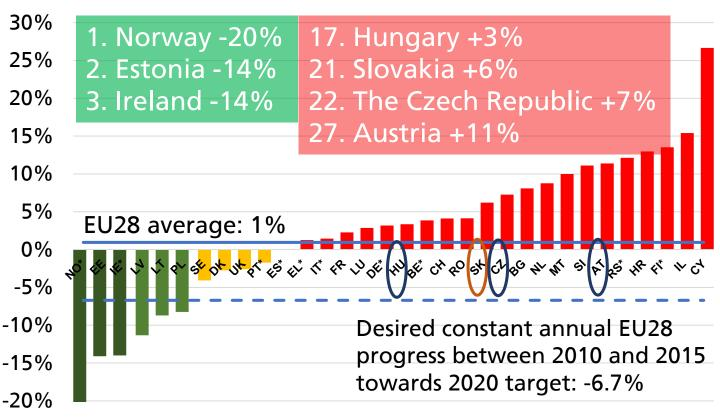
First increase in road deaths since 2001



Change in road deaths (in %) 2014-2015



Change in road deaths (in %) 2014-2015



Change in road deaths (in %) 2010-2015

25%

18. Austria -13% 1. Norway -44% 20. Hungary -13% 9. Slovakia -22% 15% 25. The Czech Republic -8% 10. Ireland -22% 5% * * * * * * * * * * * * * * A > -5% -15% EU28 average: -17% -25%

Desired EU28 progress towards 2020 target: -29%

-45%

-35%

Change in road deaths (in %) 2010-2015

25%

18. Austria -13% 1. Norway -44% 20. Hungary -13% 9. Slovakia -22% 15% 25. The Czech Republic -8% 10. Ireland -22% 5% -5%

EU28 average: -17%

Desired EU28 progress towards 2020 target: -29%

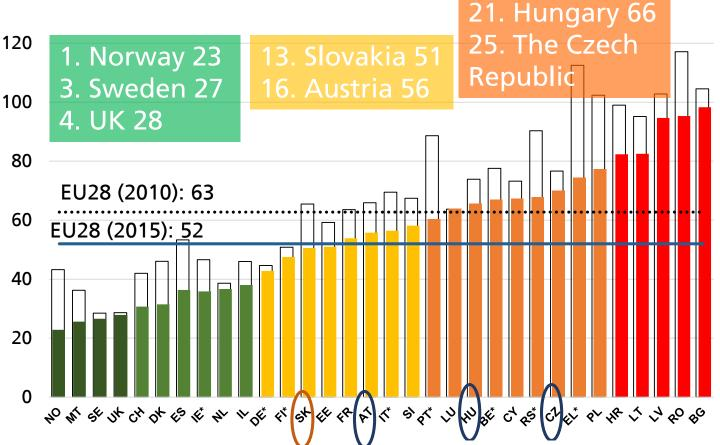
-45%

-15%

-25%

-35%

Road deaths per mln. Inhabitants in 2015 and 2010



Slovakia Winner of the 2014 PIN Award



EUROPEAN TRANSPORT SAFETY COUNCIL

www.etsc.eu | 9@etsc_eu

135,000* seriously injured in road traffic in the EU in 2014

*MAIS3+ estimates by the European Commission





FOR A EUROPEAN TARGET TO REDUCE SERIOUS ROAD INJURIES



C1

European Transport Safety Council





The main killers on the roads

Speeding

More than 1,300 road deaths could be prevented each year if average speeds dropped by 'only' 1km/h on all roads across the EU.



Sprink driving

At least 5,600 deaths could have been prevented if all drivers involved in accidents and reported to be driving over the limit had been sober.

Son use of seat belts

Around 8,600 car occupants survived serious crashes in 2012 because they wore a seat belt.





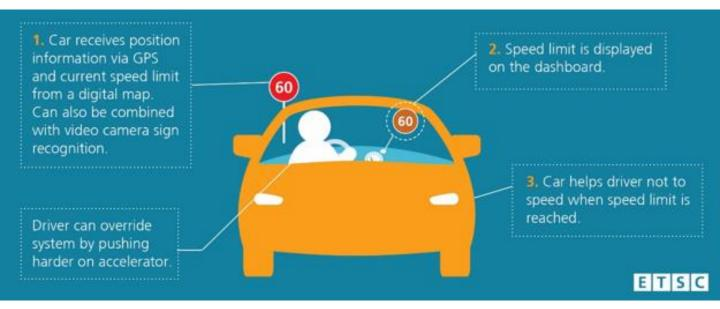
Vehicle safety: big opportunity in 2016



The problem of speed

- Drivers have slowed down since 2001
- Best progress has been made on motorways: around 30% of drivers exceed the speed limit on motorways
- But speed violations are still up to 70% on rural roads (in Demark and Poland) and as many as 80% on urban roads (Poland)

Intelligent Speed Assistance



Why ISA?

ISA COULD CUT COLLISIONS BY 30% AND DEATHS BY 20%

Cars fitted with ISA could **reduce CO2** emissions by **8%**



EuroNCAP awards extra points to cars fitted with ISA 78% of road users 64% of car drivers say they support in-vehicle speed limiters (SARTRE 2012)



Drink-driving in the EU

The phenomenon is still widespread in the EU:

- Up to 1.5 2% of Km driven in the EU are driven with an illegal BAC
- Around 20-25% of all road deaths across the EU are alcohol-related (over 30% of driver deaths)
- Alcohol related crashes are the leading cause of death in the age group 16-25







Alcohol Interlocks

- Increasingly used across Europe
- Reoffending rates in Finland reduced from 30% to 6% with use of interlocks
- Already compulsory on school buses in France and Finland.

Should be mandatory for professional vehicles and all cars should have a standard interface to enable use when needed.

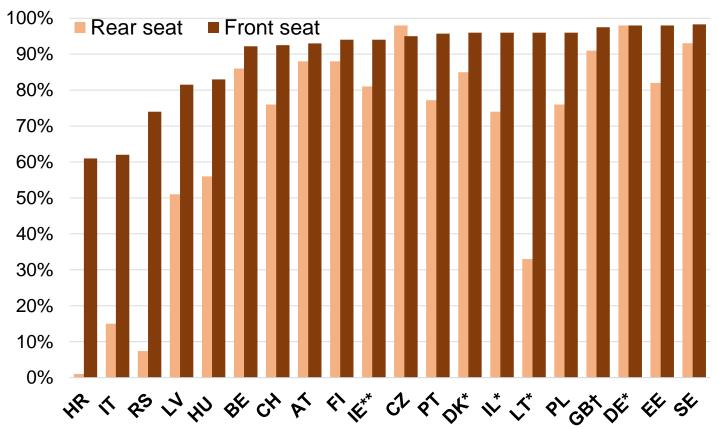


Seat Belt Reminders



- The seat belt remains the single most effective safety feature in vehicles
- Seat belt use is mandatory on all seats
 BUT reminder alerts only on driver seat
- Wearing rates vary greatly across Europe

Seat belt wearing rates 2015



ETSC recommendations to the EU

- Adopt legislation for fitting all new vehicles with an overridable assisting Intelligent Speed Assistance system.
- Extend the mandatory fitment of advanced seat belt reminders as standard equipment to all seats.
- Ensure that vehicle interfaces make it possible to fit an alcohol interlock.

HOW SAFE ARE NEW CARS SOLD IN THE EU? AN ANALYSIS OF THE MARKET PENETRATION OF EURO NCAP-RATED CARS



ETSC recommendations to Slovakia

- Collect comprehensive road safety data
- Set national serious road injury reduction target based on MAIS3+ alongside the reduction of deaths
- Introduce penalty point system system in driver license
- Introduce alcohol interlocks in driver rehabilitation programs
- Implement and apply the Cross Boarder Enforcement Directive in full, setting targets for high level of follow-up of non-resident offenders

Thank you!

Antonio.Avenoso@etsc.eu

www.etsc.eu/PIN

@etsc.eu

RANKING EU PROGRESS ON ROAD SAFETY

10th Road Safety Performance Index Report

HOW TRAFFIC LAW ENFORCEMENT CAN CONTRIBUTE TO SAFER ROADS



ETSC

HOW SAFE ARE NEW CARS SOLD IN THE EU? AN ANALYSIS OF THE MARKET PENETRATION OF EURO NCAP-RATED CARS



